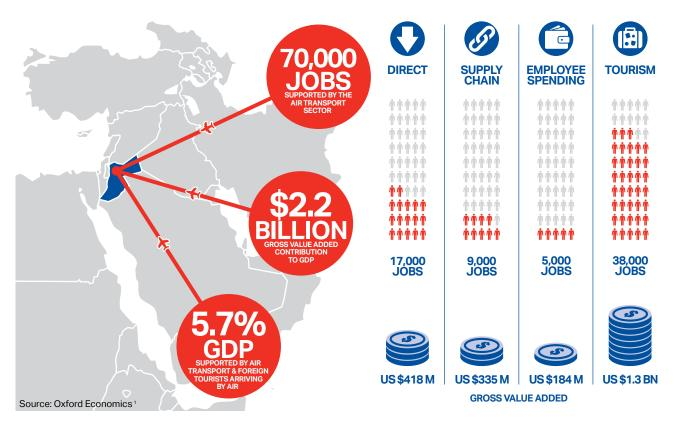


THE IMPORTANCE OF AIR TRANSPORT TO **JORDAN** 



# The air transport sector makes a major contribution to Jordan's economy

There are different ways of measuring air transport's impact on an economy. We look at three: the jobs and spending generated by airlines and their supply chain, the flows of trade, tourism and investment resulting from users of all airlines serving the country, and the city pair connections that make these flows possible. All provide a different but illuminating perspective on the importance of air transport.



# The air transport sector supports jobs...

Airlines, airport operators, airport on-site enterprises (restaurants and retail), aircraft manufacturers, and air navigation service providers employ 17,000 people in Jordan. In addition, by buying goods and services from local suppliers the sector supported another 9,000 jobs. On top of this, the sector is estimated to support a further 5,000 jobs through the wages it pays its employees, some or all of which are subsequently spent on consumer goods and services. Foreign tourists arriving by air to Jordan, who spend their money in the local economy, are estimated to support an additional 38,000 jobs. In total 70,000 jobs are supported by air transport and tourists arriving by air.

### ...and spending

The air transport industry, including airlines and its supply chain, are estimated to support US \$937 million of GDP in Jordan. Spending by foreign tourists supports a further US \$1.3 billion of the country's GDP, totaling to US \$2.2 billion. In total, 5.7 percent of the country's GDP is supported by inputs to the air transport sector and foreign tourists arriving by air.

For forecasts of the industry's GDP and jobs contribution over the next 20 years see page 4



# Air transport facilitates flows of goods, investment and people





Note: Data relate to all modes of transport / Source: UNWTO, UNCTAD and World Bank<sup>2</sup>

The most important benefits from air transport go to passengers and shippers and the spillover impacts on their businesses. The value to passengers, shippers

Top five international tourist

**Palestinian Territories** 

by country of residence<sup>3</sup>

1. Saudi Arabia

**United States** 

Irag

Israel

Source: UNWTO and IATA<sup>2</sup>

2. 3.

4.

5.

arrivals (all modes of transport)

## and the economy can be seen from the spending of foreign tourists and the value of exports (though note these figures include all modes of transport). A key

US \$33.9 bn

FD

# Top five busiest direct flights arrivals

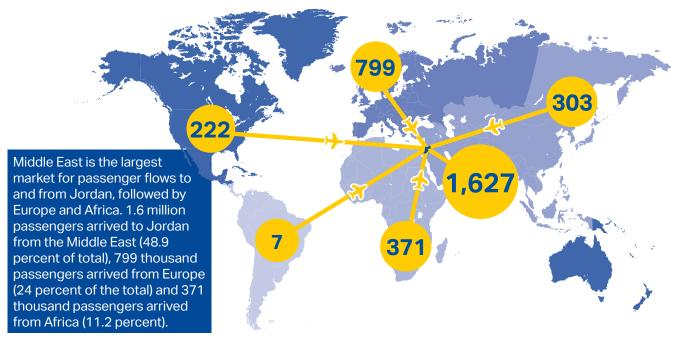
- 1. Saudi Arabia
- 2. United Arab Emirates
- 3. Egypt
- 4. Iraq
- 5. Lebanon

### economic flow, stimulated by good air transport connections, is foreign direct investment, creating productive assets that will generate a long-term flow of GDP.

# Top five busiest air cargo routes

- 1. Qatar
- 2. United Arab Emirates
- 3. Turkey
- 4. United States
- 5. United Kingdom

## Annual passenger flows by region (origin-destination, '000s)



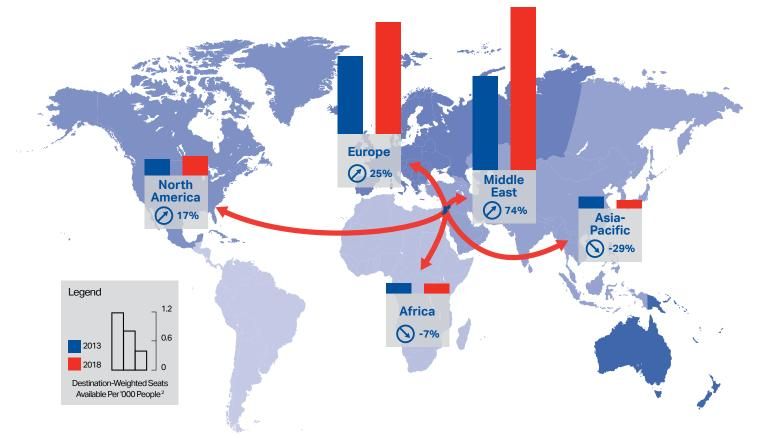
Source: IATA Direct Data Solutions



# Air transport connects Jordan to cities around the world

Air transport generates benefits to consumers and the wider economy by providing speedy connections between cities. These virtual bridges in the air enable the economic flows of goods, investments, people and ideas that are the fundamental drivers of economic growth.

## Map of Jordan's air connectivity, by its largest markets (segment basis)<sup>4</sup>



IATA's measure of how well a country is connected to economically important cities around the world is shown above. The map shows Jordan's

### Number of international city pairs direct service in the top ten countries by passenger numbers in the world

connectivity at a regional level and how it has evolved. Jordan's connections to the Middle East have grown the fastest over the last five years.





Source: IATA, Aviation Benefits Beyond Borders 2018 report



# Ease of travel, cost competitiveness, and trade facilitation are vitally important

If air transport's unique contribution is the bridges it creates between cities, then the flows of goods, people, investment and ideas that stimulate economic development must flow unimpeded to maximise their contribution to consumers and the wider economy. Here we measure how freely goods and people flow across borders.

### Passenger facilitation and cost competitiveness

Jordan's passenger facilitation (4.6/10) scores well above the Middle Eastern average (2.8/10). On the World Economic Forum's Travel & Tourism Competitiveness Index, the country ranks 30<sup>th</sup> for visa openness and 116<sup>th</sup> out of 136 countries for cost competitiveness. In all these scores and ranks, higher is better.



4.8/10

#### Measures of air cargo trade facilitation

Jordan's facilitation of air cargo through its customs' and borders' regulations ranks 40th out of 124 countries in terms of the Air Trade Facilitation Index (ATFI) and 60<sup>th</sup> out of 135 countries in terms of the eFreight Friendliness Index (EFFI) globally<sup>8</sup>. The Enabling Trade Index (ETI)<sup>9</sup> ranks Jordan 45<sup>th</sup> out of 136 countries globally for the facilitation of the free flow of goods over borders and to its destination.



## Forecast scenarios for passenger traffic, jobs and GDP footprint<sup>10</sup>

Air transport market in Jordan is forecast under the "current trends" scenario to grow by 115% in the next 20 years. This would result in an additional 4.2 million passenger journeys by 2037. If met, this increased demand would support approximately US \$4.7 billion of GDP and almost 111,790 jobs.

		PASSENGERS	US \$ GDP	JOBS
2017		3.7 m	\$2.2 bn	69,957
2037	Current Trends	7.9 m	\$4.7 bn	111,787
	Upside	11.7 m	\$7.1 bn	167,008
	Downside	6.4 m	\$3.8 bn	90,250

<sup>1</sup> Source: Aviation Benefits Beyond Borders 2018 report (all currency is in United States dollars at 2016 prices).

Data relates to 2017.

- Passenger facilitation, one of the Air Transport Regulatory Competitiveness Indicators developed by IATA in 2018, looks at the ease of people moving around the globe and how the governments facilitate this process. It assesses the performance of economies on implementation of open skies agreements, advance passenger information and automatic border control systems and visa requirements.
- Entry visa requirements for a tourism visit from worldwide source markets (10 = no visa required for visitors from all source markets, 0 = traditional visa required for visitors from every source market). Source: WEF, Travel & Tourism Competitiveness Report 2017.
- Based on ticket taxes, airport charges and VAT (10=low cost, 0=high cost). Source: WEF, Travel & Tourism Competitiveness Report 2017.
- The IATA Air Trade Facilitation index (ATFI) measures the extent to which a country facilitates air cargo through its customs and borders processes and regulations. The IATA E-freight Friendliness Index (EFFI) assesses the actual penetration of electronic transactions and documents in air cargo shipments (Value of Air Cargo 2016 report). The Enabling Trade Index (ETI), developed by the World Economic Forum, assesses the performance of 136 economies on domestic and foreign market access; border
- administration; transport and digital infrastructure; transport services; and operating environment. The ETI is featured in The Global Enabling Trade Report 2016. <sup>10</sup> Passengers are counted as departures, including connections. The passenger forecasts are based on the IATA 20-year passenger forecast (October 2018). Data on GDP and
- jobs 2017 are from Oxford Economics. GDP and jobs forecasts are from IATA Economics
- \* All data relates to 2018 or most recent unless stated otherwise

Terms and Conditions for the use of this IATA Economics Report and its contents can be found here: http://www.iata.org/economics-terms By using this IATA Economics Report and its contents in any manner, you agree that the IATA Economics Report Terms and Conditions apply to you and agree to abide by them. If you do not accept these Terms and Conditions, do not use this report.