
Africa, Middle East Media Briefing COVID-19

21st October 2020

Muhammad Ali Albakri

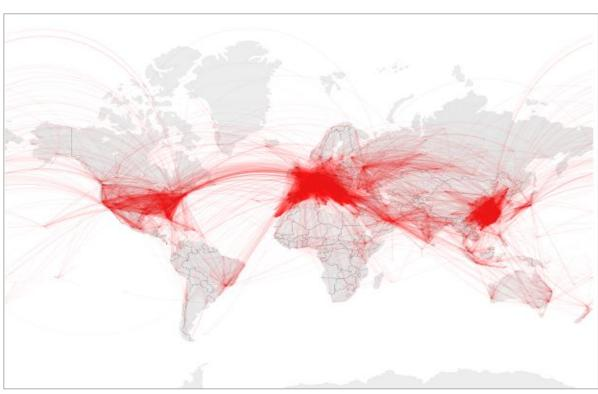
IATA Regional Vice President for Africa & the Middle East





COVID-19 has seriously disrupted air connectivity globally

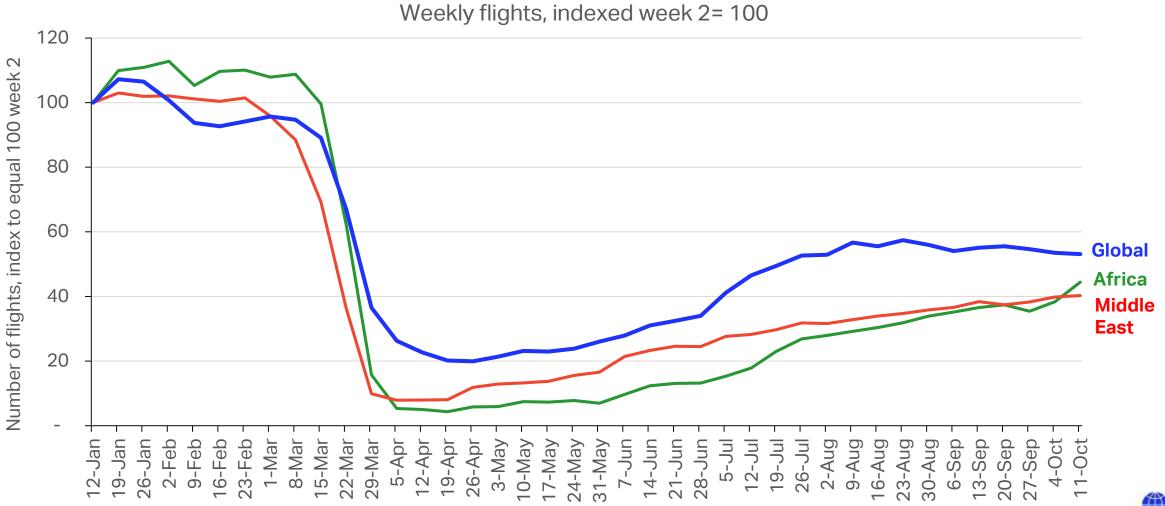




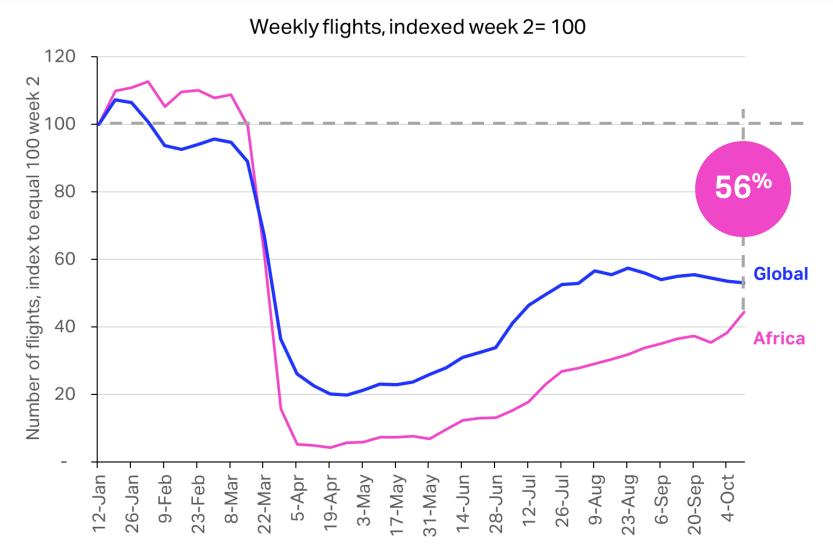
September 2019 September 2020



Global flights still down 47% compared with start of the year Recovery in both Middle East and Africa lags the overall industry performance

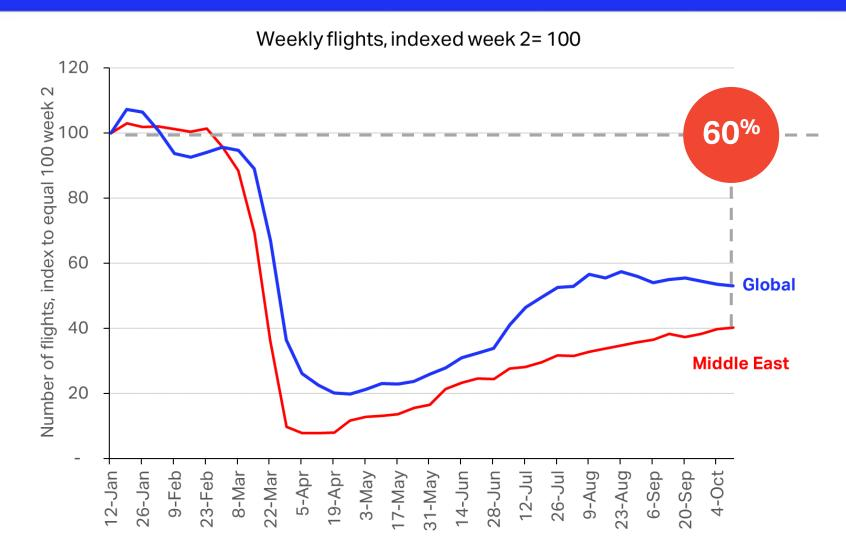


Africa flights 56% lower on week of Oct.11 compared to the start of the year - Lowest point reached mid April- flights reduced by 96%





ME flights 60% lower on week of Oct.11 compared to start of year - Lowest point reached beginning of April- flights reduced by 92%





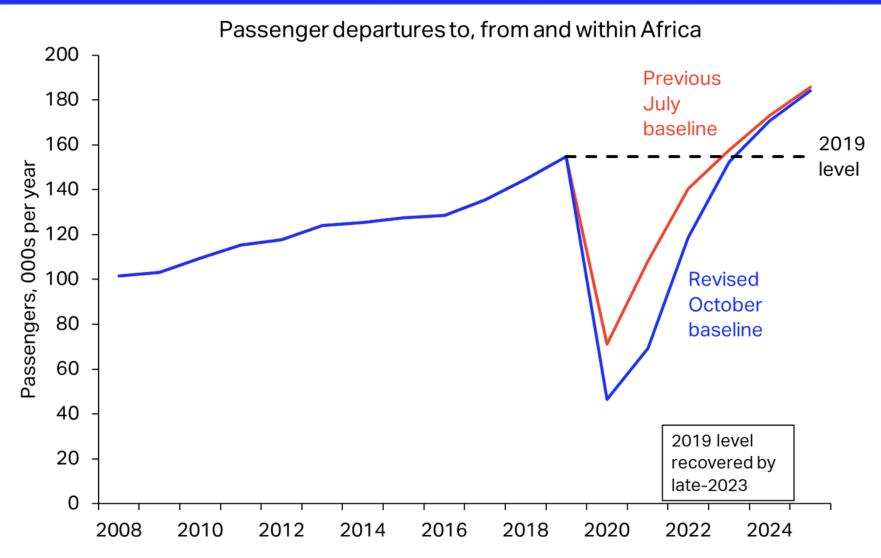
Source: IATA Economics analysis based on data provided under license by FlightRadar 24. All rights reserved.

IATA has downgraded its traffic forecast for Africa for 2020 to reflect a weaker-than-expected recovery

- IATA now expects full-year 2020 passenger numbers in the Africa (to/from/within) to reach only 30% of 2019 levels, down significantly from the 45% that was projected in July
- In absolute numbers, the region is expected to see around 45 million travelers in 2020 compared to the 155 million in 2019
- In 2021, demand is expected to strengthen to 45% of 2019 levels to reach close to 70 million travelers to/from/within the region.



Pax volumes not expected to recover until late-2023 in Africa





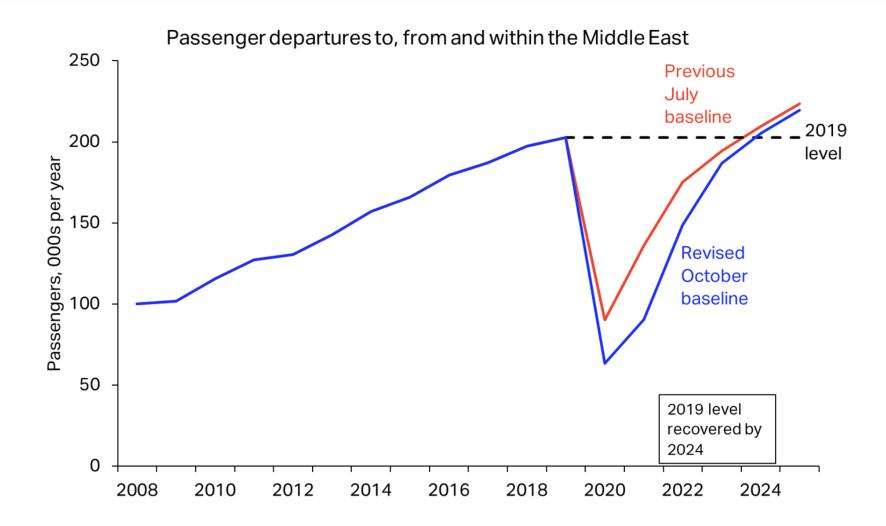
Source: IATA/Tourism Economics Air Passenger Forecasts, October 2020.

IATA has downgraded its traffic forecast for the Middle East for 2020 to reflect a weaker-than-expected recovery

- Full-year 2020 passenger numbers in the Middle East (to/from/within) are forecast to reach only 30% of 2019 levels, down significantly from the 45% that was projected in July
- In absolute numbers, the Middle East is expected to see 60 million travelers in 2020 compared to the 203 million in 2019
- In 2021, demand in the Middle East is expected to strengthen to 45% of 2019 levels to reach 90 million travelers to/from/within the region.




Pax volumes not expected to recover until 2024 in the Middle East





Restoring Air Connectivity is vital to Restart the African and Middle East Economies



Millions of African jobs and GDP at risk

- 4.5 million African jobs will be lost in aviation and industries supported by aviation in 2020. This is well over half of the region's 7.7 million aviationrelated employment.
- 172,00 jobs will be lost in aviation alone in 2020. This is about 40% of the region's 440,000 aviation1 jobs.
- GDP supported by aviation in the region will fall by up to \$37 billion. This
 is 58% below pre COVID-19 levels.




Millions of Middle East jobs and GDP at risk

- 1.7 million Middle East jobs will be lost in aviation and industries supported by aviation in 2020. This is nearly half of the region's 3.3 million aviation-related employment.
- 323,000 jobs will be lost in aviation alone in 2020. This is about 46% of the region's 595,000 aviation related jobs.
- GDP supported by aviation in the region will fall by up to \$105 billion. This
 is 49% below pre COVID-19 levels.



Call to Action to Governments across the Region



Provide financial relief to the industry and unblock bottlnecks in aid

2 Replace quarentine mesures with testing



Cargo Update

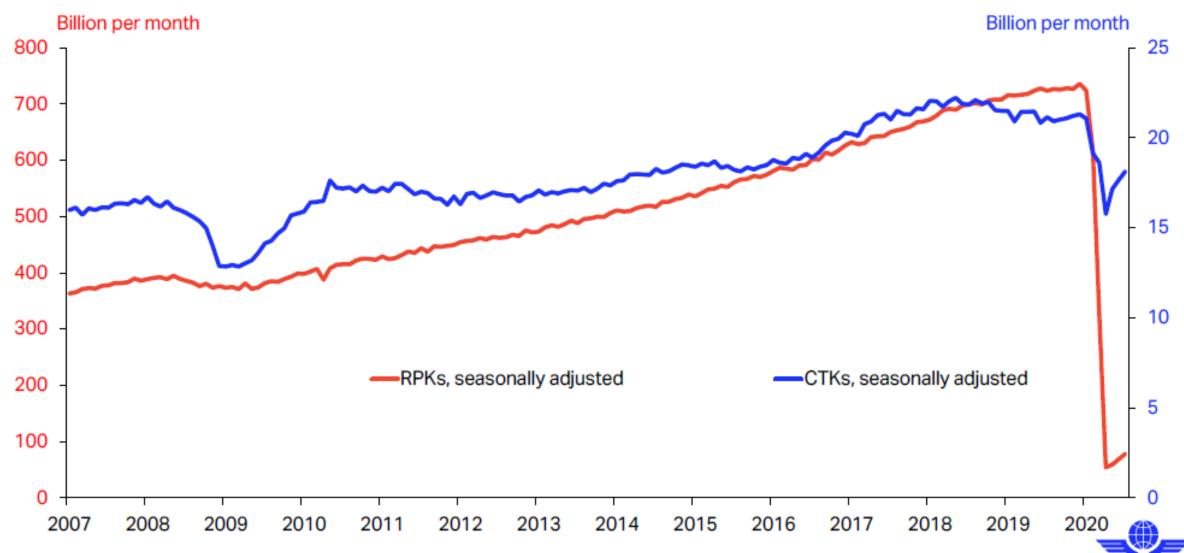
Glyn Hughes

Global Head, Cargo





Demand for air cargo much more robust than air travel July cargo tonne km flown down -13.5% yoy vs -79.8% for global RPKs



Economics

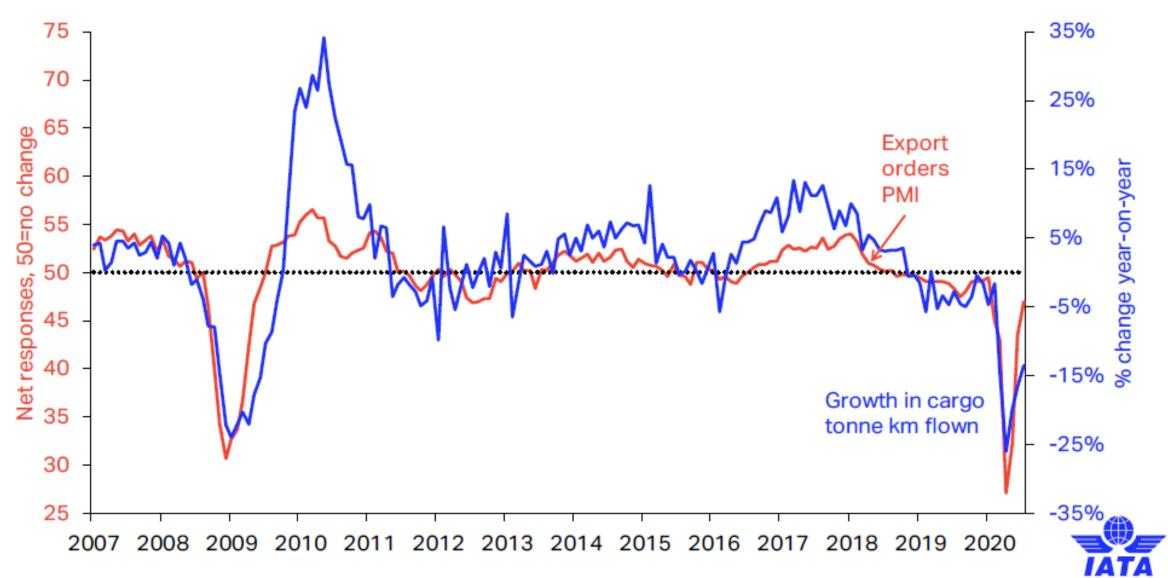
Air Cargo Figures – August 2020

	World	August 2020 (% year-on-year)			
	share 1	CTK	ACTK	CLF (%-pt) ²	CLF (level) ³
TOTAL MARKET	100.0%	-12.6%	-29.4%	10.6%	54.8%
Africa	1.8%	-0.2%	-37.9%	19.0%	50.2%
Asia Pacific	34.5%	-20.1%	-33.5%	10.3%	61.6%
Europe	23.6%	-18.9%	-32.1%	9.3%	56.8%
Latin America	2.8%	-27.3%	-43.5%	10.6%	47.8%
Middle East	13.0%	-6.9%	-24.3%	10.0%	53.5%
North America	24.3%	1.7%	-23.3%	12.0%	48.9%



16 21 October 2020

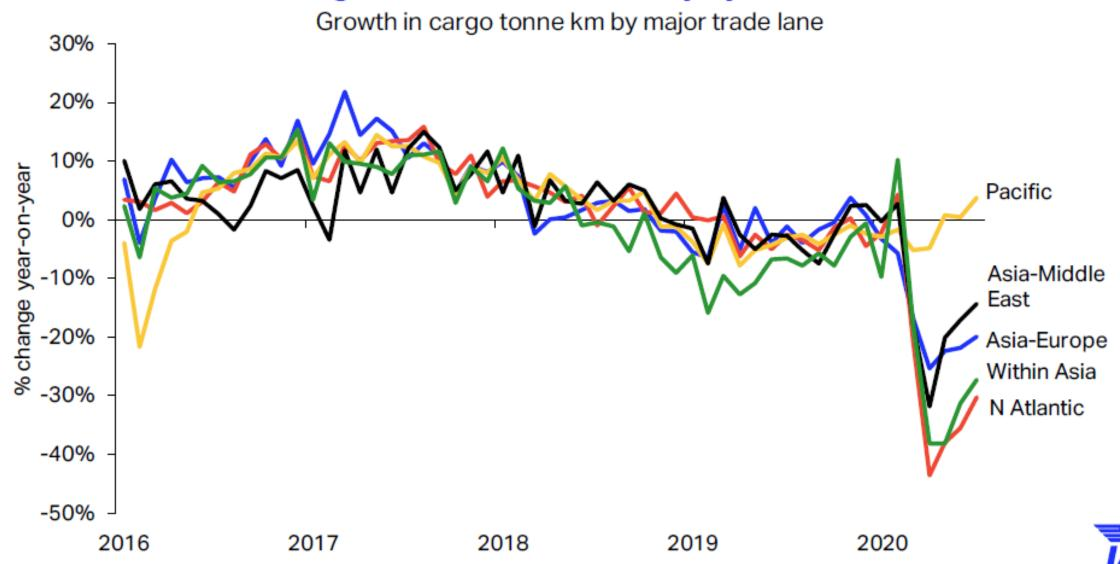
Export orders have rebounded sharply Pointing to a strong recovery in air cargo volumes



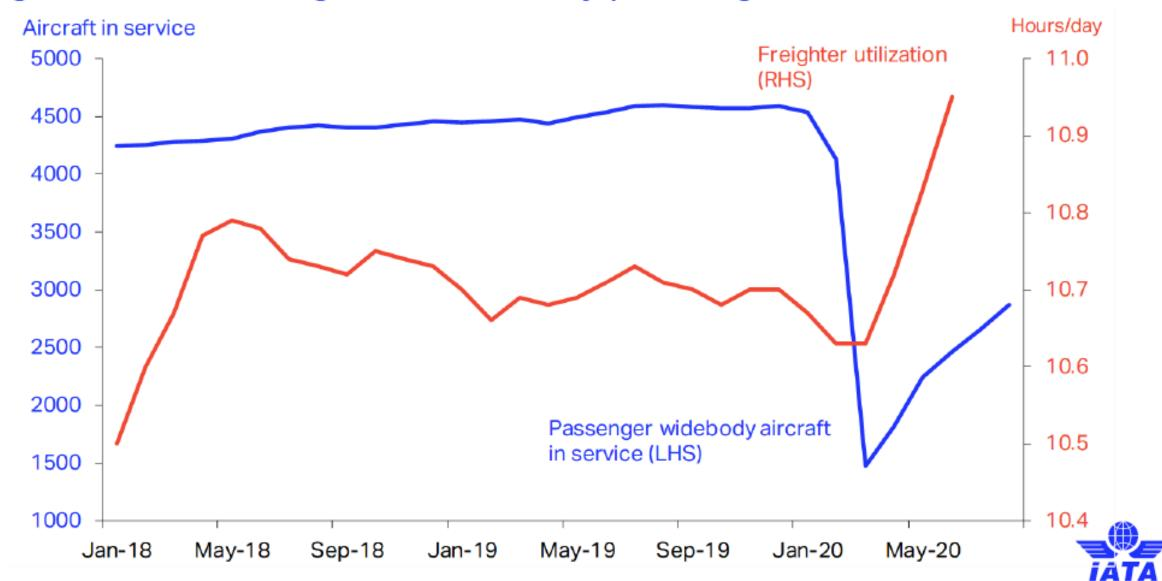
Economics

Cargo recovery varies across major trade lanes

Nth Pacific market (segment-basis) +3.7% yoy, Nth Atlantic -30.3%

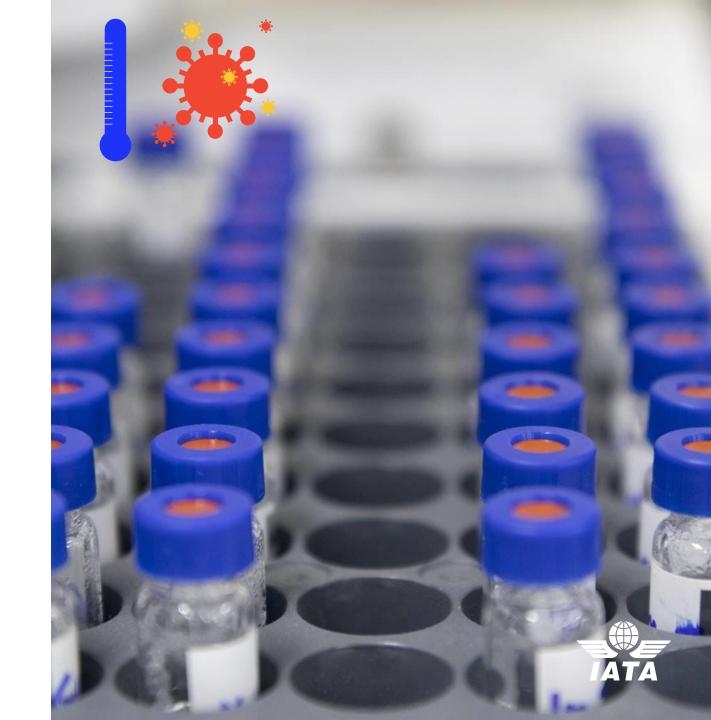


A challenge is the severe shortage of air cargo capacity Freighter utilization high and widebody passenger aircraft slow to return



The next challenge... vaccinating the world

Providing a single dose of the vaccine to 7.8 billion people would fill 8,000 747 cargo aircraft



Vaccine logistical preparedness

Capacity to transport additional vaccines globally will be challenging

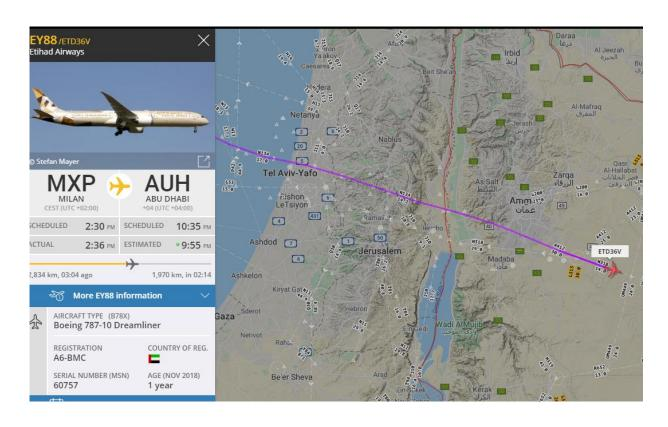
Key considerations:

- Facilities
- Border processes
- Supply chain integrity
- Security
- Capacity



Jordan - Israel Airspace Agreement





Significant Fuel, Time & CO₂ Savings Expected

KMs saved: 106 km eastbound and 118 km westbound

Time saved: 20 mins per passenger return journey

	Based on Traffic Levels Permitted Under the Current Agreement	Based on pre-COVD 19Traffic Levels Permitted Under the Current Agreement
CO2 Emission Saving	87,000 tonnes (equivalent to 19,000 passenger vehicles being taken off the road for one year)	202,000 tonnes (equivalent to taking nearly 44,000 passenger vehicles off the road for one year)
Flying Time Saving	155 days	403 days



Questions

www.iata.org



