

Recap Market Insights 2022 – 1st User Forum in Geneva



- ✓ "Parts market recovery ongoing"
- ✓ "USM more volatile than NEW"
- ✓ "USM pricing tends to stabilize in 2021"
- √ "The role of USM has not yet changed"

Focus of todays presentation

- Describing the role of USM in the industry
- Quantifying the potential of cost saving strategies



Data and calculation methodology

10 M+ applicable datapoints for FMV calculation

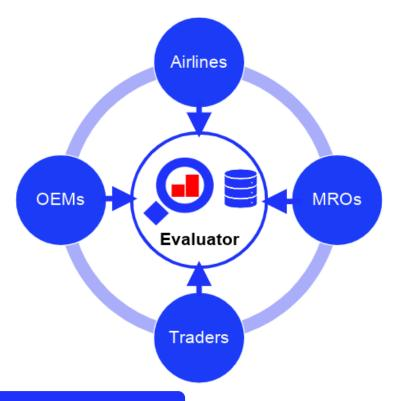


20+ companies contribute data



History from Jan 2018 onwards





Unique and secure

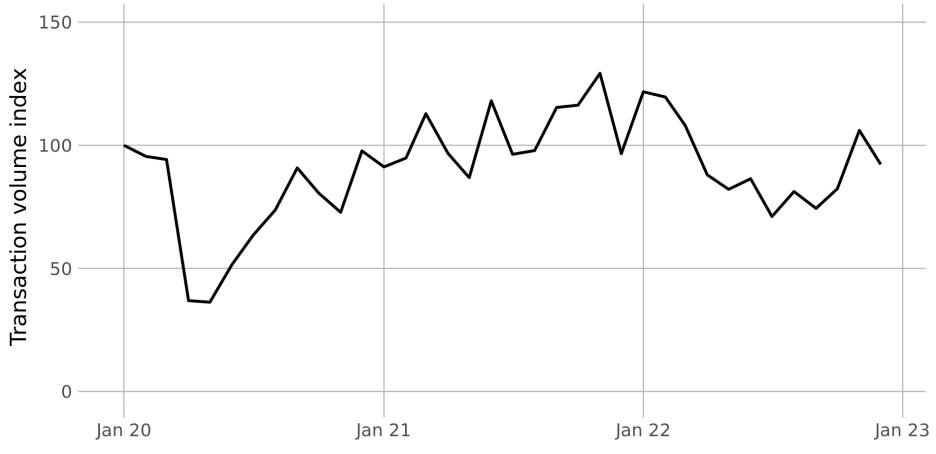
Anonymized customer data

- Purchase & sales orders
- Repair orders
- Generic material information



Transaction volume achieved 120% in 2021 – setback in 2022

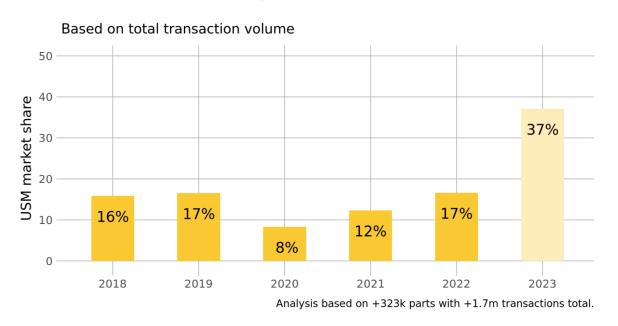
Monthly average. Index calculated relative to Jan 2020 = 100.

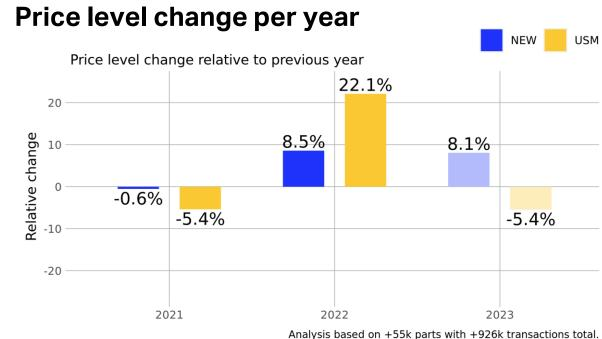




USM market share recovered in 2022 - strong outlook

USM market share per year





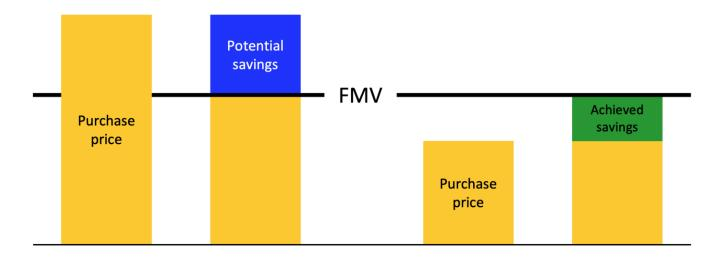
Market share value and price level change for 2023 based on data contributed to MRO SmartHub Evaluator until Sept 15th.



Quantify savings potentials with MRO SmartHub FMV

- Condition specific calculation
 - FMV SV used for SV parts
- Time specific calculation
 - Price in Feb 22 vs. FMV in Feb
 22
- 3 resulting KPI
 - Spending
 - Potential savings
 - Achieved savings

Calculation methodology



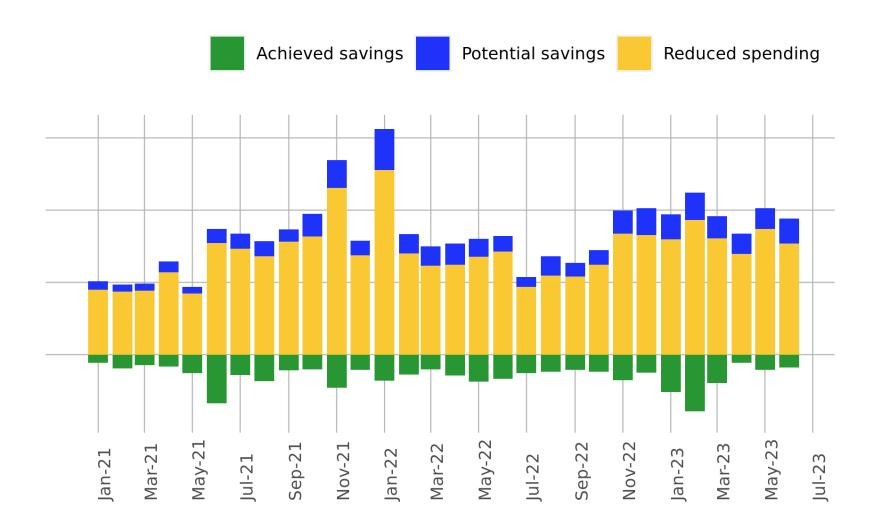


15%

cost reduction potential in procurement with FMV

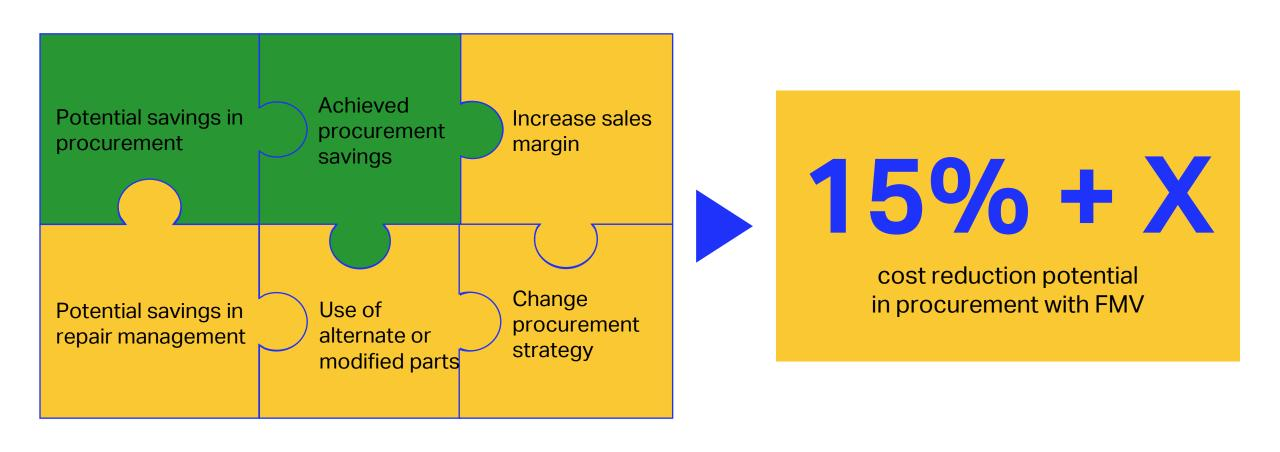


Continuous cost reduction potential in procurement





Quantify savings potentials with MRO SmartHub FMV







- Setback in parts market recovery
- ✓ USM market share returns to pre-COVID level
- ✓ USM prices fluctuate and increase
- ✓ The role of USM is about to change



